# Inside Focus & Illuminator





- LIGHTING IN EVERY DIRECTION
- MANY DIFFERENT HEAD POSITIONS
- LIGHTING UP TO 107.450 LUMEN
- HIGH QUALITY LED LIGHTING



## Inside focus system on tilt and turn unit Nova

#### The INSIDE FOCUS SYSTEM

allows you to mount on the tilt and turn unit a motorized lamp unit, for increasing or focusing the lighting beam angle (+46°/-4°).

It can be equipped with 40W LED, 50W LED, 80W LED, Hella 42W Xenon or Hella Power Beam 3000 floodlights.
The tilt and turn unit allows you to turn the complete unit 365°

and to tilt it 330°, furthermore you can move the arms -4° and +46° as shown in the pictures.

This will permit you to illuminate a wide area and to direct the lighting beam to the required direction.

All the functions of this unit can be controlled by one multifunctional remote control.

#### **PRODUCT SPECIFICATIONS:**

Combined tilt and turn unit with Inside Focus system set up for the turning of the lamp unit at 365°; tilting up to 330°; simultaneous rotation of the two external arms from -4° a +46° to narrow or widen the angle of the light beam as necessary in the direction chosen. Equipped with 8 lamp units, either LED or Xenon with different power output.

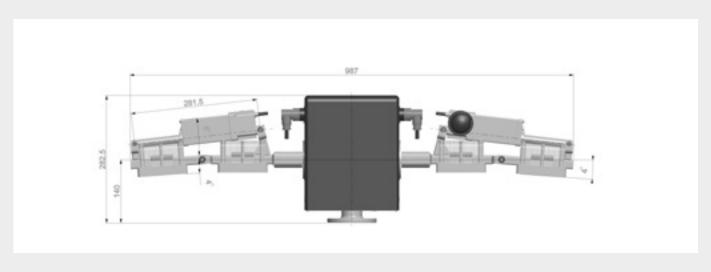


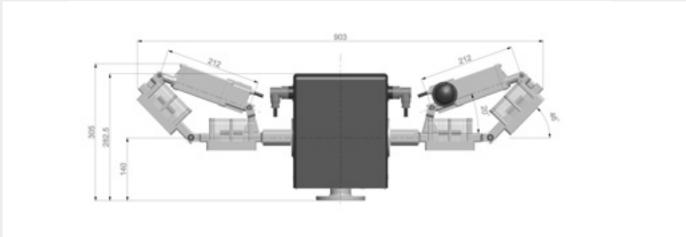












#### **REMOTE CONTROL FOR INSIDE FOCUS**



#### - RC.31752

Multifunctional remote control for mast extension/retraction, turn & independent tilt of the floodlights, on/off switching of floodlights, automatic restore – ergonomic, with protection cover and 4mt spiralled cable.

Available also radio = RC.31753 and SMART = RC.31754

## Illuminator

## The ILLUMINATOR system is Fireco's latest innovative product.

Thanks to Fireco long standing experience with Tilt and Turn systems, the Illuminator is extremely flexible and boasts an impressive variety of movements and lighting solutions.




The **ILLUMINATOR** system is an innovative product and can be mounted on Fireco telescopic masts. It is composed by two central 100W LED and two external 200W LED lamps.

The unit can also be equipped with an optional 100W LED floodlight directed to the ground for illuminating the area underneath the mast at 360°, while the other

floodlights illuminate different areas.
The lamps can be rotated +/-180°, each side can be tilted separately up to 360° and each arm can then be moved in different ways in order to illuminate wherever it's necessary.

The movements of the unit allow us to focus or widen the light beam.



## Lighting in every direction



#### TILT & TURN UNIT CONFIGURED WITH 3/4/5 MOVEMENTS:

## 1. Turning of the whole unit

#### 2. Tilting:

- 2.1 Simultaneous tilting of the 2 sides of floodlights at the same angle <u>or</u>
- 2.2 Independent tilting of each of the 2 sides of floodlights

#### 3. Rotation:

- 3.1 Simultaneous rotation of the 2 external arms at the same angle or
- 3.2 Independent rotation of each external arm

The customer can decide the number of movements, either independent or simultaneous, by which the system is characterized.

MOVEMENTS AND TILTING ANGLES		
Movement	Technical data	
1 - Turning of the whole unit (red arrows)	± 180°	
2 - Tilting of the sides (blue arrows)		
2.1 - Simultaneous tilting of the 2 sides of floodlights at the same angle	< 360°	
2.2 - Independent tilting of each of the 2 sides of floodlights		
3 - Rotation of the external arms (green arrows)		
3.1 - Simultaneous rotation of the 2 external arms at the same angle	± 120°	
3.2 - Independent rotation of each external arm		
The unit can be built and configured with independent or simultaneous tilting of the sides + independent or simultaneous rotation of the external arms, for a total of 3,4 or 5 possible independent movements		
Configuration 1) $1 + 2.1 + 3.1 = 3$ possible movements Configuration 2) $1 + 2.1 + 3.2 = 4$ possible movements Configuration 3) $1 + 2.2 + 3.2 = 5$ possible movements		

#### **PRODUCT SPECIFICATIONS:**

Combined tilt and turn unit Illuminator configured with 5 independent movements: turning  $\pm 180^{\circ}$ ; independent tilting <360° of each side to direct the light beam wherever necessary; independent rotation  $\pm 120^{\circ}$  of each external arm to narrow or widen the angle of the light beam up to 270° of lightened area.

Equipped with lamp unit composed by 2x200W ILLUMILED 24V + 2x100W ILLUMILED 24V + central 100W ILLUMILED 24V with silicon glass to lighten the area just beneath the mast – total 107.450 lumen.

## Illuminator

The following are just some of the many positions the Illuminator system can assume thanks to its flexibility:




**CLOSED COMPACT POSITION** 




FRONT AND SIDE - TOWARDS THE GROUND



FOCUSED ILLUMINATION TO THE GROUND



ILLUMINATION TO THE FRONT AND BACK



MAX. OPENING



ILLUMINATION TO THE FRONT AND TO THE SIDES

## Lighting in every direction






FRONT AND TO ONE SIDE ILLUMINATION



**DOWNWARDS AND UPWARDS** 



**FOCUSED UPWARDS** 



SIDE AND FRONTAL



**UPWARDS AND DOWNWARDS** 



UPWARDS, FRONTAL AND TO THE SIDE

## **ILLUMINATOR** equipment

For ILLUMINATOR several floodlights configurations are possible.

Amongst these: configuration for mast Standard Ø115mm, 6 sections, with cable: Z (9x1,5 + 13x0,22 mm<sup>2</sup> shielded).

#### **ILLUMILED** in position A:

- 2 x mobile floodlights
- 30.700 Lumen each
- 200 W
- 24V

#### **ILLUMILED** in position B:

- 2 x floodlights
- 15.350 Lumen each
- 100 W
- 24 V

#### **ILLUMILED** in position C (Optional):


- 15.350 Lumen
- 100 W
- 24 V
- Illumiled equipped with an innovative heat-resistant silicon cover which allows to direct the light flux outwards, to illuminate the working area directly beneath the mast head.





#### Total light flux: 107.450 Lumen\*

\* with the configuration above



Different cables studied on purpose to suit particular lighting configurations can be used.

## **ILLUMINATOR** equipment



Intuitive ergonomic remote control to operate both the mast and the floodlights = RC.31910

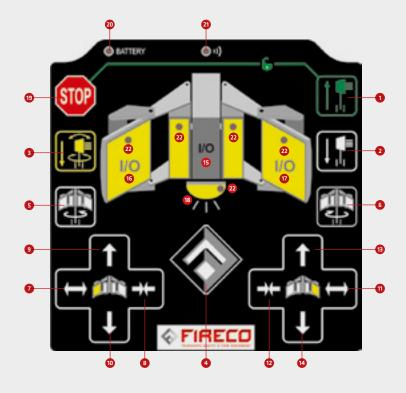
- Independent control of each floodlight and each side
- Feedback lights confirming the operations
- Pre-set first attack/quick deployment position
- Controlling distance up to 50 meters
- Supplied either with wire or in the SMART version, with detachable cable
- The SMART version, once the cable is detached, works automatically in radio mode, thanks to a set of rechargeable batteries

The special remote control for all functions can be with cable or can be supplied in the SMART version – with detachable cable; once the cable is detached the remote control automatically turns to the radio mode, with rechargeable batteries.

Here are the functions:







#### **LEGEND**

- 1. Mast extension
- 2. Mast retraction
- 3. Automatic restore to zero position
- 4. First attack position
- 5. Turn right
- 6. Turn left
- 7. Open beam of the left arm
- 8. Focus beam of the left arm
- 9. Tilt of left arm up
- 10. Tilt of left arm down
- 11. Open beam of the right arm
- 12. Focus beam of the right arm
- 13. Tilt of right arm up
- 14. Tilt of right arm down
- **15.** On/off central floodlights
- **16.** On/off of left external floodlight
- 17. On/off of right external floodlight
- 18. Optional perimeter illumination
- **19.** Stop
- 20. Battery status LED indicator
- 21. Led indicating data transmission
- **22.** Led indicating that the floodlight is turned on

## **ILLUMILED**

ILLUMILEDs are Fireco's brand new LEDs which were studied and designed on purpose to answer to the market requests. The optics of the LEDs, mounted in an IP65 frame, guarantee an extremely powerful light flux coupled with a low power consumption which put these LEDs amongst the top for energy efficiency.



LAMP UNITS		
Floodlight	Technical data	
ILLUMILED in position A		
Light flux	30.700 Lm 12/24VDC 27.600 Lm 230VAC	
Colour Temperature	5.000°K	
Power Consumption	200 W	
Power Supply	12/24VDC - 230VAC	
Dimension and Weight	320 x 240 x 100 mm 5 Kg	
Waterproof rate	IP65	



LAMP UNITS		
Floodlight	Technical data	
ILLUMILED in position B		
Light flux	15.350 Lm 12/24VDC 13.800 Lm 230VAD	
Colour Temperature	5.000°K	
Power Consumption	100 W	
Power Supply	12/24VDC - 230VAC	
Dimension and Weight	320 x 120 x 100 mm 2,5 Kg	
Waterproof rate	IP65	





All ILLUMILED are EU products made in Italy and respect the highest quality standards!

The ILLUMILED can be also used on all Fireco's masts and on Fireco's Tilt & Turn unit NOVA.














#### **ITALY**

#### Fireco S.r.I.

Via E.Fermi, 56 - 25064 GUSSAGO (BS) - ITALY Tel.:+39 030 3733916 Fax:+39 030 3733762 info@fireco.eu www.fireco.eu

#### **BELGIUM**

#### Fireco Systems N.V.

Diestersteenweg, 142 3510 KERMT (HASSELT) - BELGIUM Tel.:+32 11851602 Fax:+32 11851604 info@fireco.be www.fireco.be

#### **FRANCE**

#### Euromast S.a.r.l.

ZA du Pontet - 90, Allée des Erables 73420 DRUMETTAZ - CLARAFOND - FRANCE Tel.:+33 479349215 Fax:+33 479349216 fireco@euromast.fr www.euromast.fr

#### **SPAIN**

#### Hispamast, S.L.

C/Estaño, 30 28510 CAMPO REAL (MADRID) - SPAIN Tel.:+34 918733733 Fax:+34 918765141 info@hispamast.com www.hispamast.com

#### USA

#### **Tempest Fireco Towers LLC**

4708 N. Blythe Ave FRESNO, CA 93722 - USA Tel.:+1 5592777577 ext. 115 Fax:+1 5592777579 response@tempest.us.com www.tempestfirecotowers.com

#### **MALAYSIA**

#### Fireco Asia Sdn Bhd

9, Jalan TP 3/2, Taman Perindustrian UEP 47620 SUBANG JAYA - MALAYSIA +603 8011 2300 +603 8081 2367 gc@fireco-asia.com www.fireco-asia.com

#### **AUSTRALIA**

#### **EVTA Group PTY LTD**

12 Meek Street,
NEW GISBORNE, VICTORIA, 3438 - AUSTRALIA
Tel.:+61 354207444
Fax:+61 354207834
info@evtagroup.com.au
www.evtagroup.com.au

